MODEL 124 WIRE MESH BELT CONVEYOR







Titan offers the **Model 124 Wire Mesh** with two styles of decks. The roller bed deck is used for heavy loads over long distances, and the longitudinal deck offers an open style for better air flow. Wear strips are furnished in steel, stainless steel or plastic depending on the application. The standard belt is 1/2" x 1" galvanized flat wire mesh with clenched selvage edge. Numerous optional types of belts are available including heavy-duty, stainless steel and balanced spiral. Wire mesh belting is ideal for handling parts that are hot, have to be washed down, dried or cleaned. Belt widths of 12", 18", 24", 30", and 36" are supplied as standard

BELT OPTIONS - CONSULT FACTORY







Flat Wire

Plastic

Balance Weave

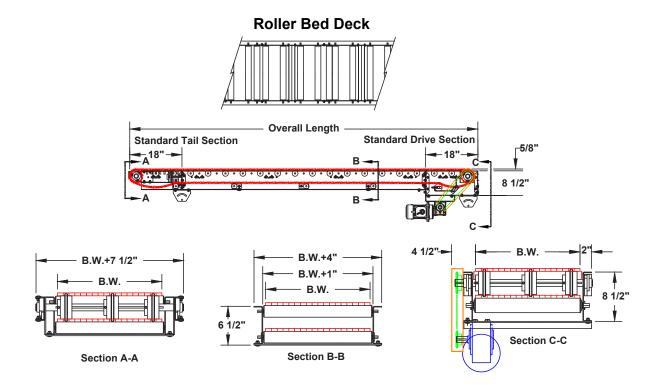
MODEL 124 WIRE MESH BELT CONVEYOR		
	Standard	Options
Belt Widths	8" to 48"	Other widths available
Lengths	5' min., max. based on application	
Belt Type	1/2" x 1" galvanized flat wire mesh	Woven wire, balanced spiral, chain edge, stainless steel, high carbon or plastic
Drive	1/2 H.P. 230/460/3/60	3/4, 1, 1-1/2, 2 HP, 150/230/1/60, TEFC, washdown, severe duty, inverter duty, brake motor
Speed	Various	fixed speeds, variable speed
Drive Sprocket	13 tooth, 4.4" P.D., H.D., Keyed	
Frame	Formed 10 ga. x 6 1/2" Deep	
Deck	Longitudinal steel wear strips	Herringbone deck, roller deck
OPTIONAL		

H.P., drive location, speed, fixed or variable speed, controls, belt widths, deck wear strip options, cooling fans, center drive & take-up, galvanized, stainless, siderails, supports, transfer roller, bolt-on bottom pans, e-stop with pullcord, casters, special paint

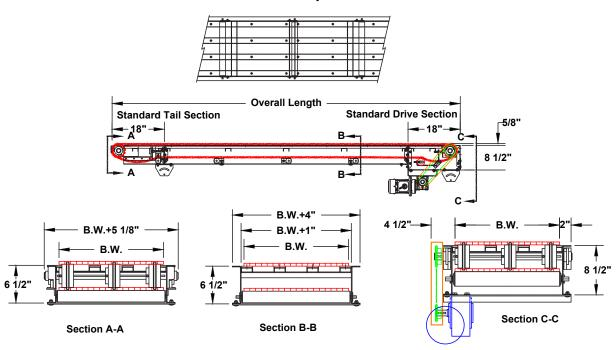
NOTE: Specifications subject to change without notice

MODEL 124

WIRE MESH BELT CONVEYOR



Wear Strip Deck





735 Industrial Loop Road • New London, WI 54961-9612 920-982-6600 • Fax 920-982-7750 • Toll Free 800-558-3616 Website: www.titanconveyors.com • Email: sales@titanconveyors.com